



MAHE REGION
COST INDEX FOR THE MODIFIED CLAUSE 10 CA

QUARTERLY	CEMENT	STEEL	BULK BITUMEN	
			80 / 100 (VG-10)	60 / 70 (VG-30)
July to September 2004	100.00	100.00	100.00	100.00
October to December 2004	89.50	137.25	100.00	100.00
January to March 2005	92.38	150.17	98.94	89.58
April to June 2005	90.10	152.67	97.31	87.93
July to September 2005	100.19	144.83	100.06	90.61
October to December 2005	92.69	136.58	110.86	101.32
January to March 2006	101.89	138.08	131.96	121.99
April to June 2006	118.33	152.58	153.95	143.71
July to September 2006	116.68	150.83	167.16	156.58
October to December 2006	117.05	145.50	172.61	162.09
January to March 2007	119.40	157.83	162.69	152.83
April to June 2007	136.29	171.33	178.05	166.21
July to September 2007	141.81	172.67	182.41	168.06
October to December 2007	144.19	184.17	210.87	192.99
January to March 2008	145.14	223.83	240.56	218.75
April to June 2008	158.86	265.00	272.66	240.88
July to September 2008	150.29	270.00	277.88	244.27
October to December 2008	162.86	210.00	285.41	249.74
January to March 2009	154.29	186.15	246.68	217.41
April to June 2009	145.71	156.40	236.37	208.62
July to September 2009	156.57	156.15	251.31	221.35
October to December 2009	142.86	168.40	293.97	257.71
January to March 2010	148.57	184.60	255.90	224.48
April to June 2010	151.43	190.00	257.64	225.96
July to September 2010	185.71	200.00	255.09	223.79
October to December 2010	180.00	197.50	249.16	218.87


January to March 2011	194.29	220.00	262.50	230.10
April to June 2011	194.29	220.00	304.65	266.02
July to September 2011	182.86	225.00	298.15	260.49
October to December 2011	182.86	240.00	330.78	288.29
January to March 2012	200.00	290.00	338.53	294.90
April to June 2012	205.71	247.50	330.51	288.07
July to September 2012	205.71	247.50	335.21	292.07
October to December 2012	205.71	246.00	296.12	258.75
January to March 2013	205.71	239.00	345.81	301.10
April to June 2013	191.43	246.50		
July to September 2013	217.14	281.00		
October to December 2013	217.14	278.00		
January to March 2014	220.00	275.00		
April to June 2014	222.86	260.00		
July to September 2014	222.86	260.00		
October to December 2014	214.29	255.00		
January to March 2015	238.86	260.00		
April to June 2015	240.00	260.00		
July to September 2015	240.00	245.70		



Junior Engineer
Computer Design Centre
P.W.D., Puducherry



Assistant Engineer
Computer Design Centre
P.W.D., Puducherry



Executive Engineer -cum-
Member Secretary
PSR Standing Committee
P.W.D., Puducherry

